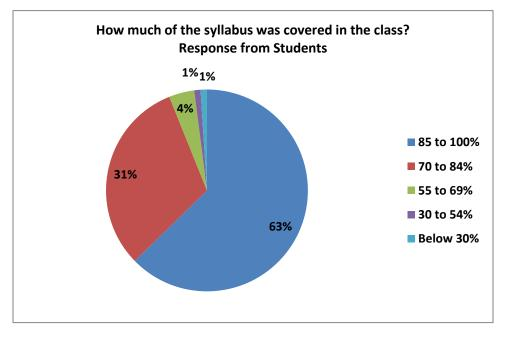
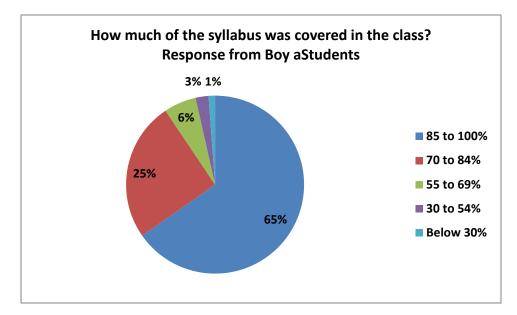
How much of the syllabus was covered in the class?									
Opinions	Воу	%	Girl	%	Total	%			
85 to 100%	111	65.29%	136	60.71%	247	62.69%			
70 to 84%	43	25.29%	80	35.71%	123	31.22%			
55 to 69%	10	5.88%	6	2.68%	16	4.06%			
30 to 54%	4	2.35%	0	0.00%	4	1.02%			
Below 30%	2	1.18%	2	0.89%	4	1.02%			
Total	170	100%	224	100%	394	100%			

1. How much of the syllabus was covered in the class?

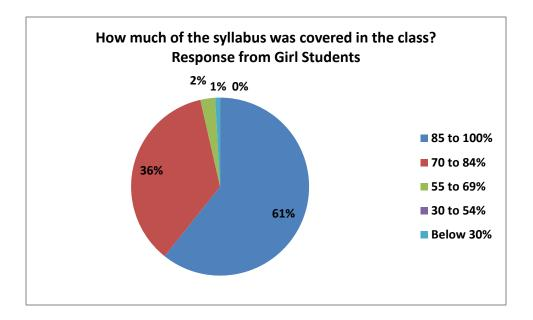
(a) The satisfaction of students in the campus with respect to the question "How much of the syllabus was covered in the class?" is analyzed. The analysis of the survey shows that 62.69% with satisfaction level 85% to 100%, 31.22% with satisfaction level of 70 to 84%, 4.06% with satisfaction level of 55 to 69%, 1.02% with satisfaction level of 30 to 54%, 1.02 % with satisfaction level of below 30%.



(b) The satisfaction of boy students in the campus with respect to the question "How much of the syllabus was covered in the class?" is analyzed. The analysis of the survey shows that 65.29% with satisfaction level 85% to 100%, 25.29% with satisfaction level of 70 to 84%, 5.88% with satisfaction level of 55 to 69%, 2.35% with satisfaction level of 30 to 54%, 1.18% with satisfaction level of below 30%.



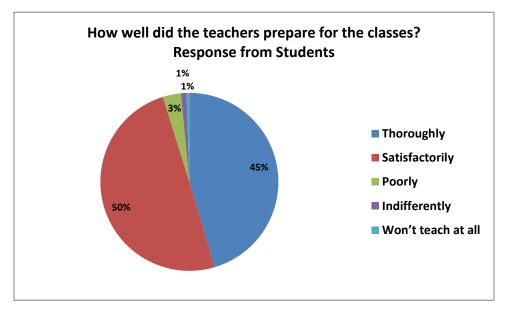
(c) The satisfaction of girl students in the campus with respect to the question "How much of the syllabus was covered in the class?" is analyzed. The analysis of the survey shows that 60.71% with satisfaction level 85% to 100%, 35.71% with satisfaction level of 70 to 84%, 2.68% with satisfaction level of 55 to 69%, 0.00% with satisfaction level of 30 to 54%, 0.89% with satisfaction level of below 30%.



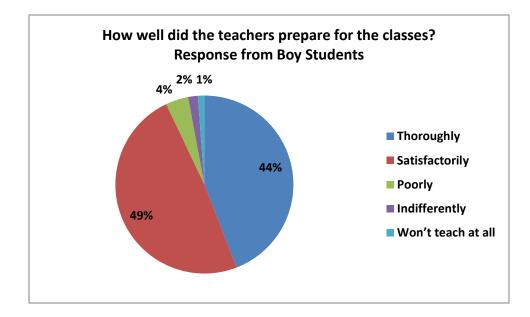
How well did the teachers prepare for the classes?									
Opinions	Воу	%	Girl	%	Total	%			
Thoroughly	75	44.12%	104	46.43%	179	45.43%			
Satisfactorily	83	48.82%	113	50.45%	196	49.75%			
Poorly	7	4.12%	6	2.68%	13	3.30%			
Indifferently	3	1.76%	1	0.45%	4	1.02%			
Won't teach at	2	1.18%	0	0.00%	2	0.51%			
Total	170	100%	224	100%	394	100%			

2. How well did the teachers prepare for the classes?

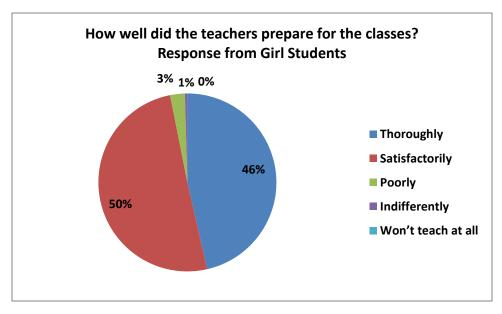
(a) The opinion of students in the campus for the question "How well did the teachers prepare for the classes?" is analyzed. The analysis of survey illustrate that 44.12% are conveyed that the teachers are preparing thoroughly, 48.82% of students conveyed that the teachers are preparing satisfactorily, 4.12% of students conveyed that the teachers are preparing poorly, 1.76% of students are conveyed that the teachers are preparing indifferently, 1.18% of students are conveyed that the teachers are preparing won't teach at all.



(b) The opinion of boy students in the campus for the question "How well did the teachers prepare for the classes?" is analyzed. The analysis of survey illustrate that 44.12% are conveyed that the teachers are preparing thoroughly, 48.82% of students conveyed that the teachers are preparing satisfactorily, 4.12% of students conveyed that the teachers are preparing poorly, 1.76% of students are conveyed that the teachers are preparing differently, 1.18% of students are conveyed that the teachers are preparing won't teach at all.



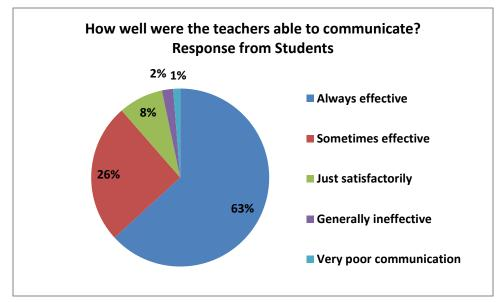
(c) The opinion of girl students in the campus for the question "How well did the teachers prepare for the classes?" is analyzed. The analysis of survey illustrate that 43.58% are conveyed that the teachers are preparing thoroughly, 53.21% of students conveyed that the teachers are preparing satisfactorily, 2.41% of students conveyed that the teachers are preparing poorly, 0.80% of students are conveyed that the teachers are preparing differently, 0.0% of students are conveyed that the teachers are preparing won't teach at all.



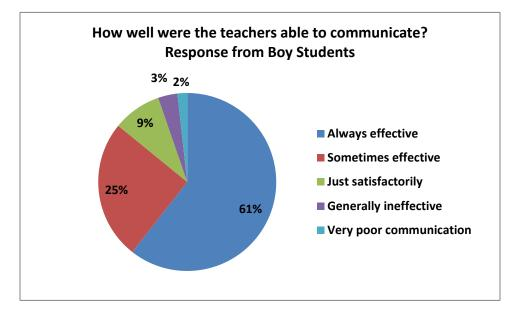
3. How well were the teachers able to communicate?

How well were the teachers able to communicate?									
Opinions	Воу	%	Girl	%	Total	%			
Always effective	103	60.59%	146	65.18%	249	63.20%			
Sometimes effective	43	25.29%	57	25.45%	100	25.38%			
Just satisfactorily	15	8.82%	17	7.59%	32	8.12%			
Generally ineffective	6	3.53%	2	0.89%	8	2.03%			
Very poor communication	3	1.76%	2	0.89%	5	1.27%			
Total	170	100%	224	100%	394	100%			

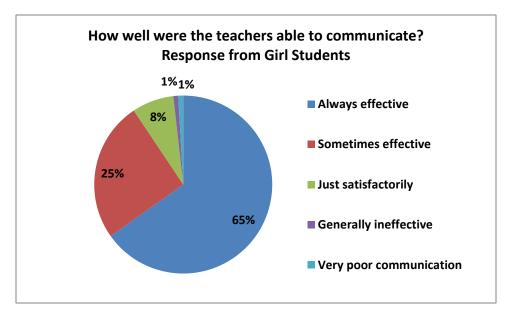
(a) The opinion of students in the campus for the question "How well were the teachers able to communicate?" is analyzed. The analysis of survey shows that 63.20% of students conveyed that the teachers are able to communication Always effectively with students, 25.38% of students conveyed that the teachers are sometimes effective while communicating with students, 8.12% of students conveyed that the communication of teachers with the students are just satisfactorily, 2.03% of students conveyed that the teachers are ineffective while communicating with the students. 1.27% students conveyed that the communication of teaches with students are very poor.



(b) The opinion of Boy students in the campus for the question "How well were the teachers able to communicate?" is analyzed. The analysis of survey shows that 60.59% of students conveyed that the teachers are able to communication effectively with students, 25.29% of students conveyed that the teachers are sometimes effective while communicating with students, 8.82% of students conveyed that the communication of teachers with the students are just satisfactorily, 3.53% of students conveyed that the teachers are ineffective while communicating with the students. 1.76% students conveyed that the communication of teachers with students are very poor.



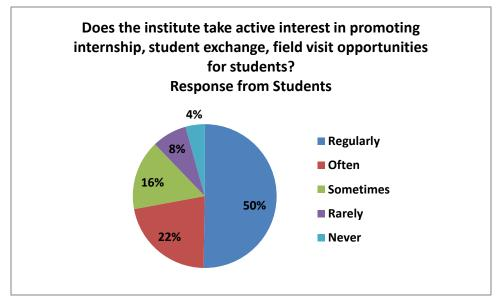
(c) The opinion of girl students in the campus for the question "How well were the teachers able to communicate?" is analyzed. The analysis of survey shows that 65.18% of students conveyed that the teachers are able to communication effectively with students, 25.45% of students conveyed that the teachers are sometimes effective while communicating with students, 7.59% of students conveyed that the communication of teachers with the students are just satisfactorily, 0.89% of students conveyed that the teachers are ineffective while communicating with the students. 0.89% students conveyed that the communication of teachers with students are very poor.



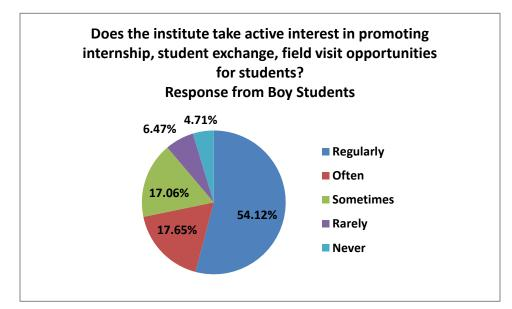
Does the institute take active interest in promoting internship, student exchange, field visit opportunities for students?									
Opinions	Воу	%	Girl	%	Total	%			
Regularly	92	54.12%	106	47.32%	198	50.25%			
Often	30	17.65%	56	25.00%	86	21.83%			
Sometimes	29	17.06%	33	14.73%	62	15.74%			
Rarely	11	6.47%	20	8.93%	31	7.87%			
Never	8	4.71%	9	4.02%	17	4.31%			
Total	170	100%	224	100%	394	100%			

4. Does the institute take active interest in promoting internship, student exchange, field visit opportunities for students?

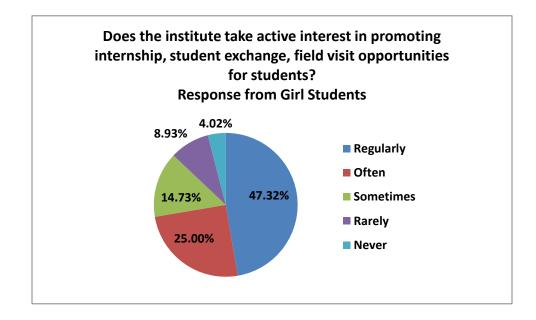
(a) The view of students in the institution for the question "Does the institute take active interest in promoting internship, student exchange, field visit opportunities for students?" is analyzed. The analysis of survey shows that 50.25% of students express that the institute takes active interest in promoting internship, student exchange, field visit opportunities for students regularly, 21.83% of students express that the institute takes active interest in promoting internship, student exchange, field visit opportunities for students sometimes, 7.87% of students express that the institute takes active interest in promoting internship, student exchange, field visit opportunities for students express that the institute takes active interest in promoting internship, student exchange, field visit opportunities for students sometimes, 7.87% of students express that the institute takes active interest in promoting internship, student exchange, field visit opportunities for students for students for students rarely, 4.31% of students express that the institute takes active interest in promoting internship, student exchange, field visit opportunities for students never.



(b) The view of boy students in the institution for the question "Does the institute take active interest in promoting internship, student exchange, field visit opportunities for students?" is analyzed. The analysis of survey shows that 54.12% of students express that the institute takes active interest in promoting internship, student exchange, field visit opportunities for students regularly , 17.65% of students express that the institute takes active interest in promoting internship, student exchange, field visit opportunities for students express that the institute takes active interest in promoting internship, student exchange, field visit opportunities for students sometimes, 6.47% of students express that the institute takes active interest in promoting internship, student exchange, field visit opportunities for students express that the institute takes active interest in promoting internship, student exchange, field visit opportunities for students sometimes, 6.47% of students express that the institute takes active interest in promoting internship, student exchange, field visit opportunities for students rarely, 4.71% of students express that the institute takes active interest in promoting internship, student exchange, field visit opportunities for students rarely.



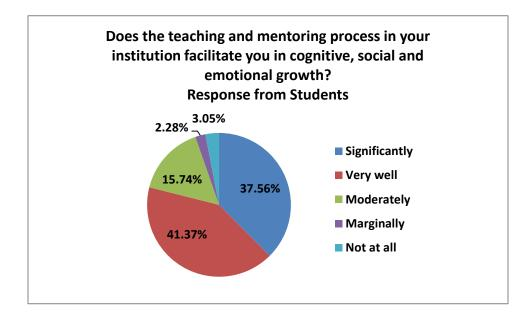
(c) The view of girl students in the institution for the question "Does the institute take active interest in promoting internship, student exchange, field visit opportunities for students?" is analyzed. The analysis of survey shows that 47.32% of students express that the institute takes active interest in promoting internship, student exchange, field visit opportunities for students regularly , 25.00% of students express that the institute takes active interest in promoting internship, student exchange, field visit opportunities for students sometimes, sudent exchange, field visit opportunities for students sometimes, 8.93% of students express that the institute takes active interest in promoting internship, student exchange, field visit opportunities for students express that the institute takes active interest in promoting internship, student exchange, field visit opportunities for students sometimes, 8.93% of students express that the institute takes active interest in promoting internship, student exchange, field visit opportunities for students for students rarely, 4.02% of students express that the institute takes active interest in promoting internship, student exchange, field visit opportunities for students rarely, 4.02% of students express that the institute takes active interest in promoting internship, student exchange, field visit opportunities for students rarely.



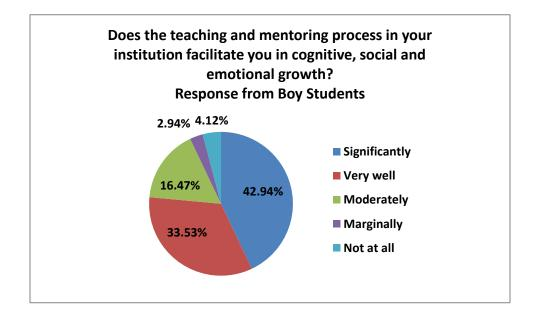
5. Does the teaching and mentoring process in your institution facilitate you in cognitive, social and emotional growth?

Does the teaching and mentoring process in your institution facilitate you in cognitive, social and emotional growth?									
Opinions	Воу	%	Girl	%	Total	%			
Significantly	73	42.94%	75	33.48%	148	37.56%			
Very well	57	33.53%	106	47.32%	163	41.37%			
Moderately	28	16.47%	34	15.18%	62	15.74%			
Marginally	5	2.94%	4	1.79%	9	2.28%			
Not at all	7	4.12%	5	2.23%	12	3.05%			
Total	170	100%	224	100%	394	100%			

(a) The opinion of students in the institution for the question "Does the teaching and mentoring process in your institution facilitate you in cognitive, social and emotional growth?" is analyzed. The analysis of survey shows that 37.56% of students express that the teaching and mentoring process in your institution facilitate you in cognitive, social and emotional growth is Significantly, 41.37% of students express that the teaching and mentoring process in your institution facilitate you is Very well, 15.74% of students express that the teaching and mentoring process in your institution facilitate you in cognitive, social and emotional growth is Moderately, 2.28% of students express that the teaching and mentoring process in your institution facilitate you in cognitive, social and emotional growth is Marginally, 3.05% of students express that the teaching and mentoring process in your institution facilitate you in cognitive, social and emotional growth is Marginally, 3.05% of students express that the teaching and mentoring process in your institution facilitate you in cognitive, social and emotional growth is Marginally, 3.05% of students express that the teaching and mentoring process in your institution facilitate you in cognitive, social and emotional growth is Marginally, 3.05% of students express that the teaching and mentoring process in your institution facilitate you in cognitive, social and emotional growth is Marginally, 3.05% of students express that the teaching and mentoring process in your institution facilitate you in cognitive, social and emotional growth is Marginally, 3.05% of students express that the teaching and mentoring process in your institution facilitate you in cognitive, social and emotional growth is Not at all.

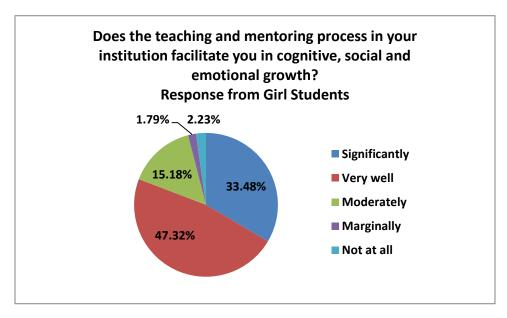


(b) The opinion of boy students in the institution for the question "Does the teaching and mentoring process in your institution facilitate you in cognitive, social and emotional growth?" is analyzed. The analysis of survey shows that 42.94% of students express that the teaching and mentoring process in your institution facilitate you in cognitive, social and emotional growth is Significantly, 33.53% of students express that the teaching and mentoring process in your institution facilitate you in cognitive, social and emotional growth is Significantly, 33.53% of students express that the teaching and mentoring process in your institution facilitate you in cognitive, social and emotional growth is Very well, 16.47% of students express that the teaching and mentoring process in your institution facilitate you in cognitive, social and emotional growth is Moderately, 2.94% of students express that the teaching and mentoring process in your institution facilitate you in cognitive, social and emotional growth is Marginally, 4.12% of students express that the teaching and mentoring process in your institution facilitate you in cognitive, social and emotional growth is Marginally, 4.12% of students express that the teaching and mentoring process in your institution facilitate you in cognitive, social and emotional growth is Marginally, 4.12% of students express that the teaching and mentoring process in your institution facilitate you in cognitive, social and emotional growth is Marginally, 4.12% of students express that the teaching and mentoring process in your institution facilitate you in cognitive, social and emotional growth is Not at all.



10

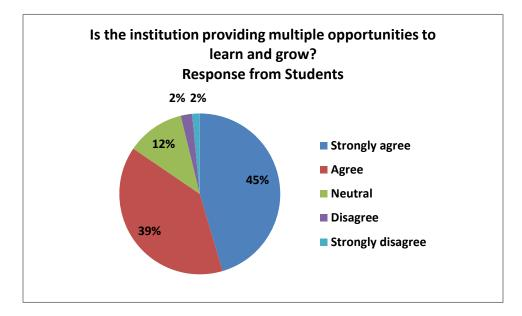
(c) The opinion of girl students in the institution for the question "Does the teaching and mentoring process in your institution facilitate you in cognitive, social and emotional growth?" is analyzed. The analysis of survey shows that 33.48% of students express that the teaching and mentoring process in your institution facilitate you in cognitive, social and emotional growth is Significantly, 47.32% of students express that the teaching and emotional growth is Significantly, 47.32% of students express that the teaching and mentoring process in your institution facilitate you in cognitive, social and emotional growth is Very well, 15.18% of students express that the teaching and mentoring process in your institution facilitate you in cognitive, social and emotional growth is Moderately, 1.79% of students express that the teaching and mentoring process in your institution facilitate you in cognitive, social and emotional growth is Marginally, 2.23% of students express that the teaching and mentoring process in your institution facilitate you in cognitive, social and emotional growth is Marginally, 2.23% of students express that the teaching and mentoring process in your institution facilitate you in cognitive, social and emotional growth is Marginally, 2.23% of students express that the teaching and mentoring process in your institution facilitate you in cognitive, social and emotional growth is Marginally, 2.23% of students express that the teaching and mentoring process in your institution facilitate you in cognitive, social and emotional growth is Not at all.



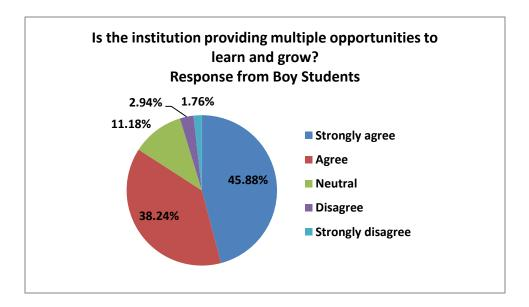
6. Is the institution providing multiple opportunities to learn and grow?

Is the institution providing multiple opportunities to learn and grow?									
Opinions	Boy % Girl % Total %								
Strongly agree	78	45.88%	101	45.09%	179	45.43%			
Agree	65	38.24%	89	39.73%	154	39.09%			
Neutral	19	11.18%	27	12.05%	46	11.68%			
Disagree	5	2.94%	4	1.79%	9	2.28%			
Strongly disagree	3	1.76%	3	1.34%	6	1.52%			
Total	170	100%	224	100%	394	100%			

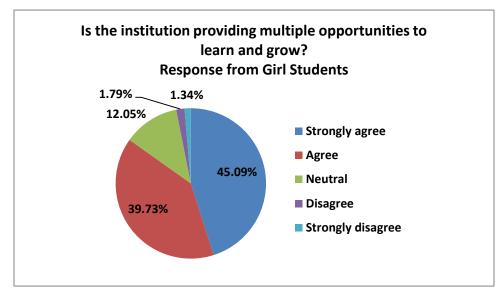
(a) The opinion of students in the institution for the question "Is the institution is providing multiple opportunities to learn and grow" analyzed. The analysis of survey shows that 45.43% of students strogly agree that the institution provide multiple opportunities to learn and grow, 39.09% of students agree that the institution provide multiple opportunities to learn and grow, 11.68% of students neutral that the institution provide multiple opportunities to learn and grow, 2.28% of students disagree that the institution provide multiple opportunities to learn and grow, 1.52% of students strongly disagree that the institution provide multiple opportunities to learn and grow.



(b) The opinion of boy students in the institution for the question "Is the institution is providing multiple opportunities to learn and grow" analyzed. The analysis of survey shows that 45.88% of students strogly agree that the institution provide multiple opportunities to learn and grow, 38.24% of students agree that the institution provide multiple opportunities to learn and grow, 11.18% of students neutral that the institution provide multiple opportunities to learn and grow, 2.94% of students disagree that the institution provide multiple opportunities to learn and grow, 1.76% of students strongly disagree that the institution provide multiple opportunities to learn and grow.



(c) The opinion of girl students in the institution for the question "Is the institution is providing multiple opportunities to learn and grow" analyzed. The analysis of survey shows that 45.09% of students strogly agree that the institution provide multiple opportunities to learn and grow, 39.73% of students agree that the institution provide multiple opportunities to learn and grow, 12.05% of students neutral that the institution provide multiple opportunities to learn and grow, 1.79% of students disagree that the institution provide multiple opportunities to learn and grow, 1.34% of students strongly disagree that the institution provide multiple opportunities to learn and grow.

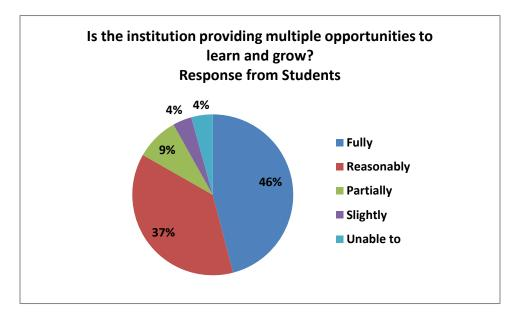


7. Are the teachers identifying your strengths and encouraging you by providing right level of challenges?

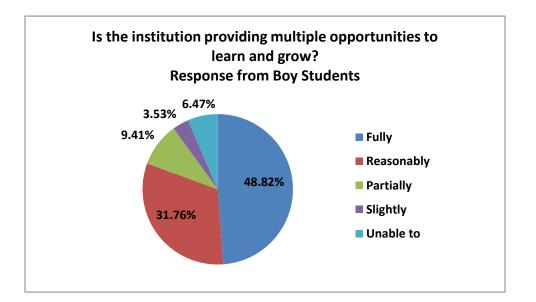
Are the teachers identifying your strengths and encouraging you by									
providing right level of challenges?									
Opinions	Воу	Boy % Girl % Total %							
Fully	83	48.82%	98	43.75%	181	45.94%			
Reasonably	54	31.76%	93	41.52%	147	37.31%			
Partially	16	9.41%	18	8.04%	34	8.63%			
Slightly	6	3.53%	9	4.02%	15	3.81%			
Unable to	11	6.47%	6	2.68%	17	4.31%			
Total	170	100%	224	100%	394	100%			

(a) The opinion of the students in the institution for the question "Are the teachers identifying your strengths and encouraging you by providing right level of challenges?" is analyzed. The analysis of survey shows that 45.94% of students fully agree that the teachers identify the strengths of and encouriging them by proving right level of challenges. 37.31% of students reasonably agree that the

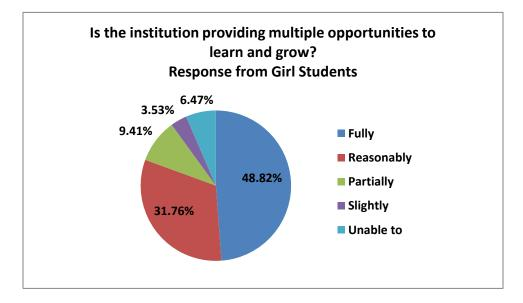
teachers identify the strengths of and encouriging them by proving right level of challenges, 8.63% of students partially agree that the teachers identify the strengths of and encouriging them by proving right level of challenges, 3.81% of students slightly agree that the teachers identify the strengths of and encouriging them by proving right level of challenges, 4.31% of students partially agree that the teachers identify the strengths of and encouriging them by proving right level of challenges.



(b) The opinion of the boy students in the institution for the question "Are the teachers identifying your strengths and encouraging you by providing right level of challenges?" is analyzed. The analysis of survey shows that 48.82% of students fully agree that the teachers identify the strengths of and encouriging them by proving right level of challenges. 31.76% of students reasonably agree that the teachers identify the strengths of and encouriging them by proving right level of challenges, 9.41% of students partially agree that the teachers identify the strengths of and encouriging them by proving right level of challenges, 3.53% of students slightly agree that the teachers identify the strengths of and encouriging them by proving right level of challenges, 6.47% of students partially agree that the teachers identify the strengths of and encouriging them by proving right level of challenges.



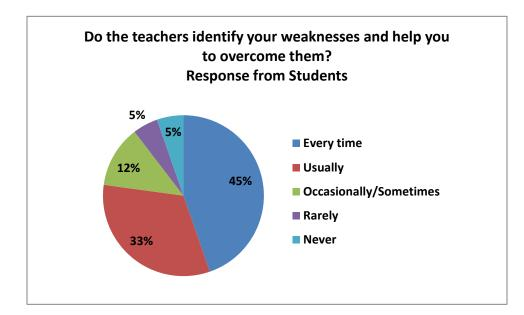
(c) The opinion of the girl students in the institution for the question "Are the teachers identifying your strengths and encouraging you by providing right level of challenges?" is analyzed. The analysis of survey shows that 43.75% of students fully agree that the teachers identify the strengths of and encouriging them by proving right level of challenges. 41.52% of students reasonably agree that the teachers identify the strengths of and encouriging them by proving right level of challenges, 8.04% of students partially agree that the teachers identify the strengths of and encouriging them by proving right level of challenges, 4.02% of students slightly agree that the teachers identify the strengths of and encouriging them by proving right level of challenges, 2.68% of students partially agree that the teachers identify the strengths of and encouriging them by proving right level of challenges.



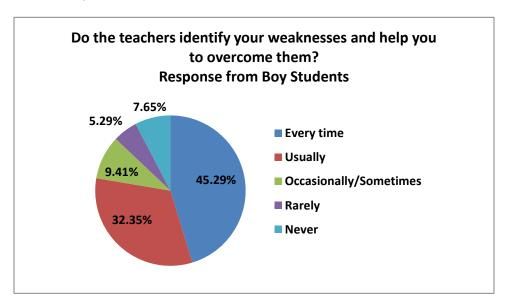
8. Do the teachers identify your weaknesses and help you to overcome them?

Do the teachers identify your weaknesses and help you to overcome them?									
Opinions	Воу	%	Girl	%	Total	%			
Every time	77	45.29%	99	44.20%	176	44.67%			
Usually	55	32.35%	73	32.59%	128	32.49%			
Occasionally/Sometimes	16	9.41%	33	14.73%	49	12.44%			
Rarely	9	5.29%	11	4.91%	20	5.08%			
Never	13	7.65%	8	3.57%	21	5.33%			
Total	170	100%	224	100%	394	100%			

(a) The opinion of the students in the institution for the question "Do the teachers identify your weaknesses and help you to overcome them?" is analyzed. 44.67% of students conveyed that the teachers are able to identify the weaknesses and help them over come from weaknesses every time. 32.49% of students conveyed that the teachers are able to identify the weaknesses usually. 12.44% of students conveyed that the teachers are able to identify the weaknesses and help them over come from weaknesses.

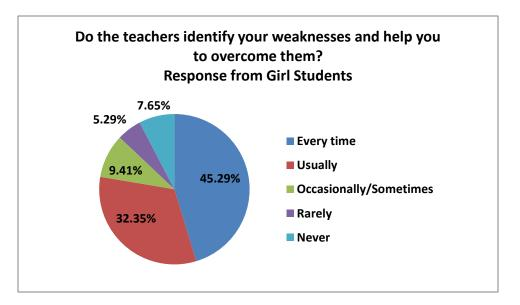


(b) The opinion of the boy students in the institution for the question "Do the teachers identify your weaknesses and help you to overcome them?" is analyzed. 45.29% of students conveyed that the teachers are able to identify the weaknesses and help them over come from weaknesses every time. 32.35% of students conveyed that the teachers are able to identify the weaknesses and help them over come from weaknesses.



16

(c) The opinion of the girl students in the institution for the question "Do the teachers identify your weaknesses and help you to overcome them?" is analyzed. 44.20% of students conveyed that the teachers are able to identify the weaknesses and help them over come from weaknesses every time. 32.59% of students conveyed that the teachers are able to identify the weaknesses usually. 14.73% of students conveyed that the teachers are able to identify the weaknesses and help them over come from weaknesses.

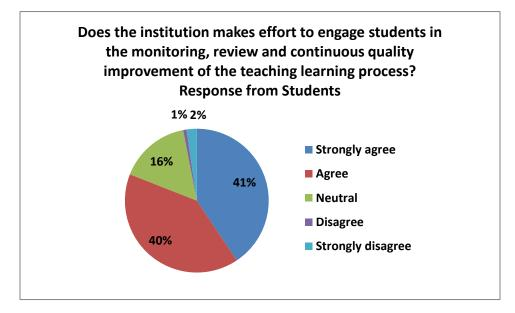


9. Does the institution makes effort to engage students in the monitoring, review and continuous quality improvement of the teaching learning process?

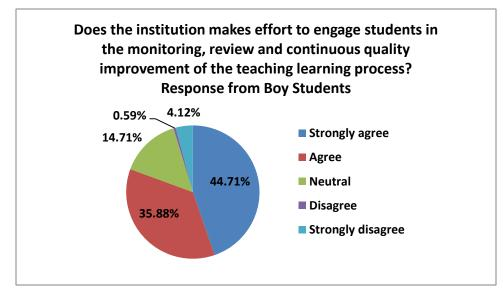
Does the institution makes effort to engage students in the monitoring, review and							
continuous quality improvement of the teaching learning process?							
Opinions	Воу	%	Girl	%	Total	%	
Strongly agree	76	44.71%	84	37.50%	160	40.61%	
Agree	61	35.88%	98	43.75%	159	40.36%	
Neutral	25	14.71%	38	16.96%	63	15.99%	
Disagree	1	0.59%	2	0.89%	3	0.76%	
Strongly disagree	7	4.12%	2	0.89%	9	2.28%	

Total	170	100%	224	100%	394	100%
-------	-----	------	-----	------	-----	------

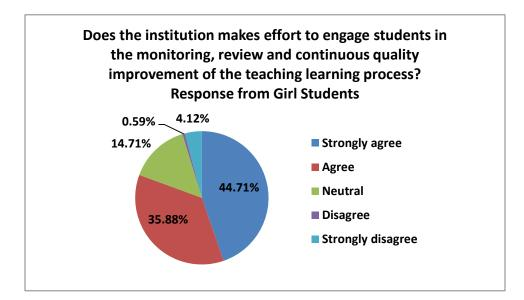
(a) The opinion of students in the campus for the question "Does the institution makes effort to engage students in the monitoring, review and continuous quality improvement of the teaching learning process?" is analyzed. The analysis of survey shows that 40.61% of students strongly agree that The institution makes effort to engage students in the monitoring, review and continuous quality improvement of the teaching learning process, 40.36% of students agree that the institution makes effort to engage students in the monitoring, review and continuous quality improvement of the teaching learning process, 40.36% of students agree that the institution makes effort to engage students in the monitoring, review and continuous quality improvement of the teaching learning process, 15.99% of students are neutral that the institution makes effort to engage students disagree that the institution makes effort to engage students disagree that the institution makes effort to engage students in the monitoring, review and continuous quality improvement of the teaching learning process, 0.76% of students disagree that the institution makes effort to engage students in the monitoring, review and continuous quality improvement of the teaching learning process. 2.28% students strongly disagree that The institution makes effort to engage students in the monitoring, review and continuous quality improvement of the teaching learning process.



(b) The opinion of boy students in the campus for the question "Does the institution makes effort to engage students in the monitoring, review and continuous quality improvement of the teaching learning process?" is analyzed. The analysis of survey shows that 44.71% of students strongly agree that The institution makes effort to engage students in the monitoring, review and continuous quality improvement of the teaching learning process, 35.88% of students agree that the institution makes effort to engage students in the monitoring, review and continuous quality improvement of the teaching learning process, 35.88% of students agree that the institution makes effort to engage students in the monitoring, review and continuous quality improvement of the teaching learning process, 14.71% of students are neutral that the institution makes effort to engage students disagree that the institution makes effort to engage students disagree that the institution makes effort to engage students in the monitoring, review and continuous quality improvement of the teaching learning process, 0.59% of students disagree that the institution makes effort to engage students in the monitoring, review and continuous quality improvement of the teaching learning process. 4.12% students strongly disagree that The institution makes effort to engage students in the monitoring, review and continuous quality improvement of the teaching learning process.



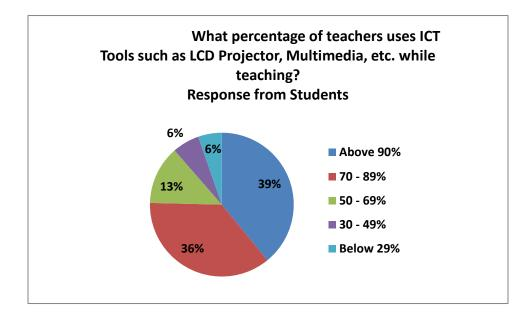
(c) The opinion of students in the campus for the question "Does the institution makes effort to engage students in the monitoring, review and continuous quality improvement of the teaching learning process?" is analyzed. The analysis of survey shows that 37.50% of students strongly agree that The institution makes effort to engage students in the monitoring, review and continuous quality improvement of the teaching learning process, 43.75% of students agree that the institution makes effort to engage students in the monitoring, review and continuous quality improvement of the teaching learning process, 43.75% of students agree that the institution makes effort to engage students in the monitoring, review and continuous quality improvement of the teaching learning process, 16.96% of students are neutral that the institution makes effort to engage students disagree that the institution makes effort to engage students disagree that the institution makes effort to engage students in the monitoring, review and continuous quality improvement of the teaching learning process, 0.89% of students disagree that the institution makes effort to engage students in the monitoring, review and continuous quality improvement of the teaching learning process. 0.89% students strongly disagree that The institution makes effort to engage students in the monitoring, review and continuous quality improvement of the teaching learning process. 0.89%



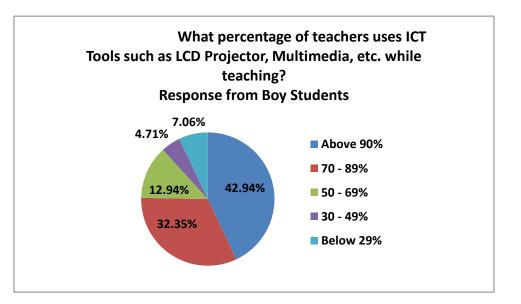
10. What percentage of teachers uses ICT Tools such as LCD Projector, Multimedia, etc. while teaching?

What percentage of teachers uses ICT Tools such as LCD Projector, Multimedia, etc. while teaching?								
Opinions	Воу	%	Girl	%	Total	%		
Above 90%	73	42.94%	81	36.16%	154	39.09%		
70 - 89%	55	32.35%	88	39.29%	143	36.29%		
50 - 69%	22	12.94%	30	13.39%	52	13.20%		
30 - 49%	8	4.71%	16	7.14%	24	6.09%		
Below 29%	12	7.06%	9	4.02%	21	5.33%		
Total	170	100%	224	100%	394	100%		

(a) The opinion of students in the campus for the question "What percentage of teachers uses ICT Tools such as LCD Projector, Multimedia, etc. while teaching?" is analyzed. The analysis of survey shows that 39.09% of students conveyed that above 90% percentage of teachers use ICT Tools such as LCD Projector, Multimedia, etc. while teaching, 36.29% of students conveyed that 70-89% percentage of teachers use ICT Tools such as LCD Projector, Multimedia, etc. while teaching, 13.20% of students conveyed that 50-69% percentage of teachers use ICT Tools such as LCD Projector, Multimedia, etc. while teaching, 6.09% of students conveyed that 30-49% percentage of teachers use ICT Tools such as LCD Projector, Multimedia, etc. while teaching. 5.33% students conveyed that below 29% percentage of teachers use ICT Tools such as LCD Projector, Multimedia, etc. while teaching.

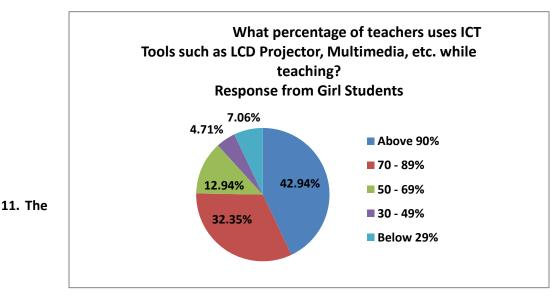


(b) The opinion of boy students in the campus for the question "What percentage of teachers uses ICT Tools such as LCD Projector, Multimedia, etc. while teaching?" is analyzed. The analysis of survey shows that 42.94% of students conveyed that above 90% percentage of teachers use ICT Tools such as LCD Projector, Multimedia, etc. while teaching, 32.35% of students conveyed that 70-89% percentage of teachers use ICT Tools such as LCD Projector, Multimedia, etc. while teaching, 12.94% of students conveyed that 50-69% percentage of teachers use ICT Tools such as LCD Projector, Multimedia, etc. while teaching, 4.71% of students conveyed that 30-49% percentage of teachers use ICT Tools such as LCD Projector, Multimedia, etc. while teaching, 4.71% of students conveyed that 30-49% percentage of teachers use ICT Tools such as LCD Projector, Multimedia, etc. while teaching, etc. while teaching, 4.71% of students conveyed that 30-49% percentage of teachers use ICT Tools such as LCD Projector, Multimedia, etc. while teaching, etc. while teaching, 7.06% students conveyed that below 29% percentage of teachers use ICT Tools such as LCD Projector, Multimedia, etc. while teaching.



21

(c) The opinion of girl students in the campus for the question "What percentage of teachers uses ICT Tools such as LCD Projector, Multimedia, etc. while teaching?" is analyzed. The analysis of survey shows that 36.16% of students conveyed that above 90% percentage of teachers use ICT Tools such as LCD Projector, Multimedia, etc. while teaching, 39.29% of students conveyed that 70-89% percentage of teachers use ICT Tools such as LCD Projector, Multimedia, etc. while teaching, 13.39% of students conveyed that 50-69% percentage of teachers use ICT Tools such as LCD Projector, Multimedia, etc. while teaching, 7.14% of students conveyed that 30-49% percentage of teachers use ICT Tools such as LCD Projector, Multimedia, etc. while teaching, 4.02% students conveyed that below 29% percentage of teachers use ICT Tools such as LCD Projector, Multimedia, etc. while teaching.

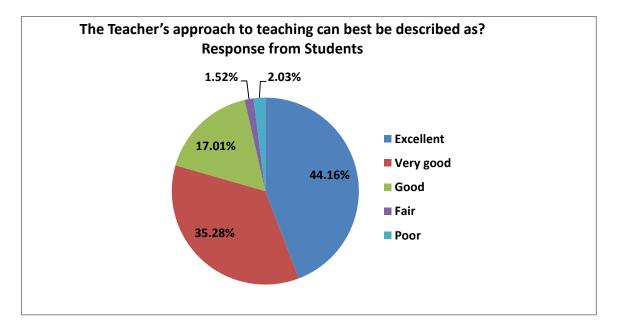


Teacher's approach to teaching can best be described as

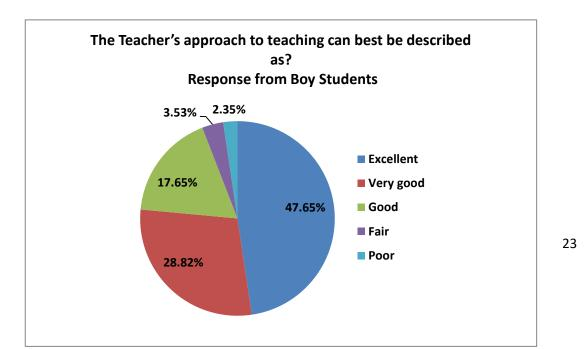
The Teacher's approach to teaching can best be described as									
Opinions	Воу	%	Girl	%	Total	%			
Excellent	81	47.65%	93	41.52%	174	44.16%			
Very good	49	28.82%	90	40.18%	139	35.28%			
Good	30	17.65%	37	16.52%	67	17.01%			
Fair	6	3.53%	0	0.00%	6	1.52%			
Poor	4	2.35%	4	1.79%	8	2.03%			
Total	170	100%	224	100%	394	100%			

(a) The opinion of students in the campus for the question **"The Teacher's approach to teaching can best be described as"** is analyzed. The analysis of survey shows that 44.16% of students

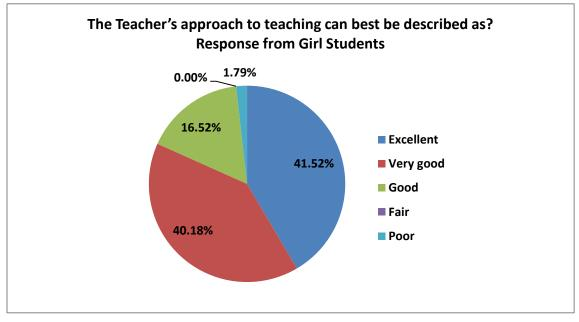
conveyed that The Teacher's approach to teaching can best be described as Excellent, 35.28% of students conveyed that The Teacher's approach to teaching can best be described as Very good, 17.01% of students conveyed that The Teacher's approach to teaching can best be described as Good, 1.52% of students conveyed that The Teacher's approach to teaching can best be described as Fair. 2.03% students conveyed that The Teacher's approach to teaching can best be described as Poor.



(b) The opinion of Boy students in the campus for the question "The Teacher's approach to teaching can best be described as" is analyzed. The analysis of survey shows that 47.65% of students conveyed that The Teacher's approach to teaching can best be described as Excellent, 28.82% of students conveyed that The Teacher's approach to teaching can best be described as Very good, 17.65% of students conveyed that The Teacher's approach to teaching can best be described as Very good, 3.53% of students conveyed that The Teacher's approach to teaching can best be described as Good, 3.53% of students conveyed that The Teacher's approach to teaching can best be described as be described as Fair. 2.35% students conveyed that The Teacher's approach to teaching can best be described as Poor.



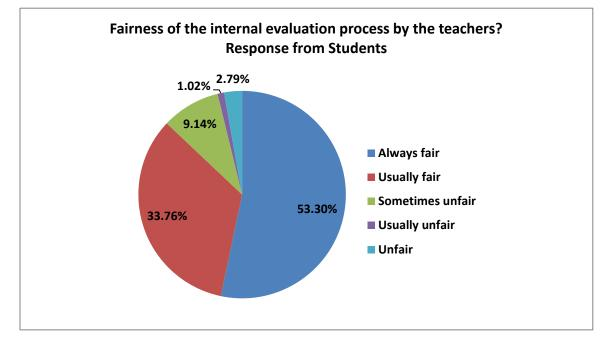
(c) The opinion of Girl students in the campus for the question "The Teacher's approach to teaching can best be described as" is analyzed. The analysis of survey shows that 41.52% of students conveyed that The Teacher's approach to teaching can best be described as Excellent, 40.18% of students conveyed that The Teacher's approach to teaching can best be described as Very good, 16.52% of students conveyed that The Teacher's approach to teaching can best be described as be described as Good, 0.0% of students conveyed that The Teacher's approach to teaching can best be described as Fair. 1.79% students conveyed that The Teacher's approach to teaching can best be described as Poor.



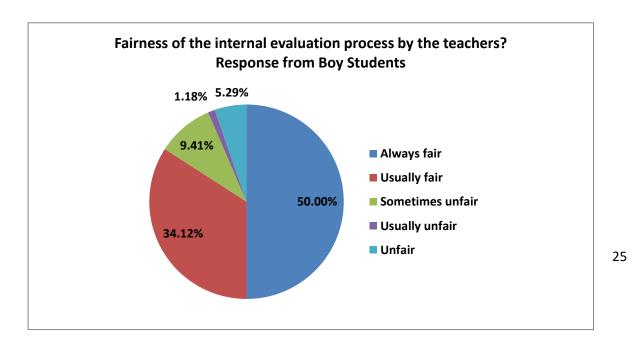
12. Fairness of the internal evaluation process by the teachers

Fairness of the internal evaluation process by the teachers								
Opinions	Воу	%	Girl	%	Total	%		
Always fair	85	50.00%	125	55.80%	210	53.30%		
Usually fair	58	34.12%	75	33.48%	133	33.76%		
Sometimes unfair	16	9.41%	20	8.93%	36	9.14%		
Usually unfair	2	1.18%	2	0.89%	4	1.02%		
Unfair	9	5.29%	2	0.89%	11	2.79%		
Total	170	100%	224	100%	394	100%		

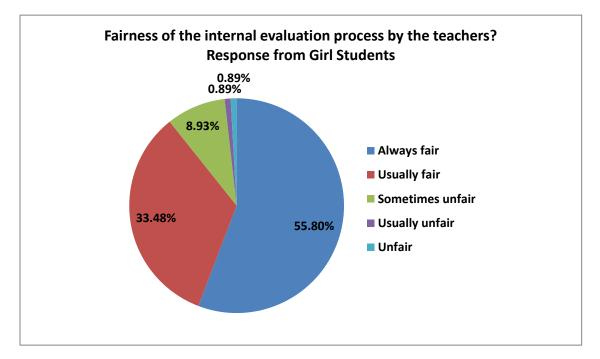
(a) The opinion of students in the campus for the question "Fairness of the internal evaluation process by the teachers" is analyzed. The analysis of survey shows that 53.30% of students conveyed that Fairness of the internal evaluation process by the teachers was Always fair, 33.76% of students conveyed that Fairness of the internal evaluation process by the teachers was Usually fair, 9.14% of students conveyed that The Fairness of the internal evaluation process by the teachers was Sometimes unfair, 1.02% of students conveyed that Fairness of the internal evaluation process by the teachers was Usually unfair, 2.79% students conveyed that Fairness of the internal evaluation process by the teachers was unfair.



(b) The opinion of Boy students in the campus for the question "Fairness of the internal evaluation process by the teachers" is analyzed. The analysis of survey shows that 50.00% of students conveyed that Fairness of the internal evaluation process by the teachers was Always fair, 34.12% of students conveyed that Fairness of the internal evaluation process by the teachers was Usually fair, 9.41% of students conveyed that The Fairness of the internal evaluation process by the teachers was Sometimes unfair, 1.18% of students conveyed that Fairness of the internal evaluation process by the teachers was Usually unfair, 5.29% students conveyed that Fairness of the internal evaluation process by the teachers was unfair.



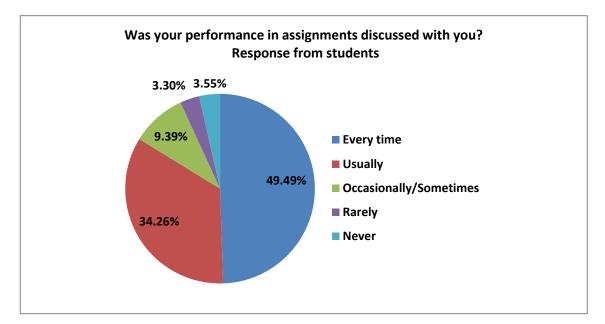
(c) The opinion of Girl students in the campus for the question "Fairness of the internal evaluation process by the teachers" is analyzed. The analysis of survey shows that 55.80% of students conveyed that Fairness of the internal evaluation process by the teachers was Always fair, 33.48% of students conveyed that Fairness of the internal evaluation process by the teachers was Usually fair, 8.93% of students conveyed that The Fairness of the internal evaluation process by the teachers was Sometimes unfair, 0.89% of students conveyed that Fairness of the internal evaluation process by the teachers was Usually unfair, 0.89% students conveyed that Fairness of the internal evaluation process by the teachers was Usually unfair, 0.89% students conveyed that Fairness of the internal evaluation process by the teachers was Usually unfair, 0.89% students conveyed that Fairness of the internal evaluation process by the teachers was Usually unfair, 0.89% students conveyed that Fairness of the internal evaluation process by the teachers was Usually unfair, 0.89% students conveyed that Fairness of the internal evaluation process by the teachers was Usually unfair, 0.89% students conveyed that Fairness of the internal evaluation process by the teachers was unfair.



13. Was your performance in assignments discussed with you?

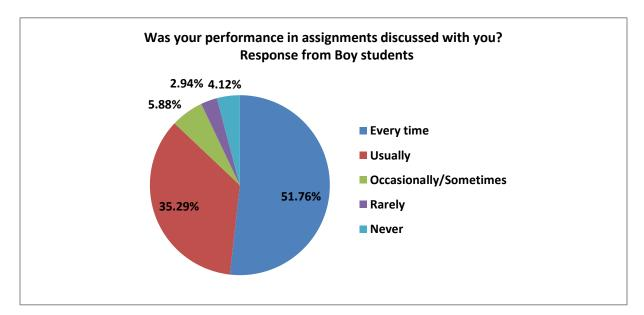
Was your performance in assignments discussed with you?							
Opinions	Воу	%	Girl	%	Total	%	
Every time	88	51.76%	107	47.77%	195	49.49%	
Usually	60	35.29%	75	33.48%	135	34.26%	
Occasionally/Sometimes	10	5.88%	27	12.05%	37	9.39%	
Rarely	5	2.94%	8	3.57%	13	3.30%	
Never	7	4.12%	7	3.13%	14	3.55%	
Total	170	100%	224	100%	394	100%	

(a) The opinion of students in the campus for the question "Was your performance in assignments discussed with you?" is analyzed. The analysis of survey shows that 49.49% of students conveyed that Was your performance in assignments discussed with Student Every time, 34.26% of students conveyed that Was your performance in assignments discussed with Student Usually, 9.39% of students conveyed that Was your performance in assignmente in assignments discussed with Student Usually, 9.39% of students conveyed that Was your performance in assignments discussed with Student Usually, 9.39% of students conveyed that Was your performance in assignments discussed with Student Usually, 9.39% of students conveyed that Was your performance in assignments discussed with Student Usually.

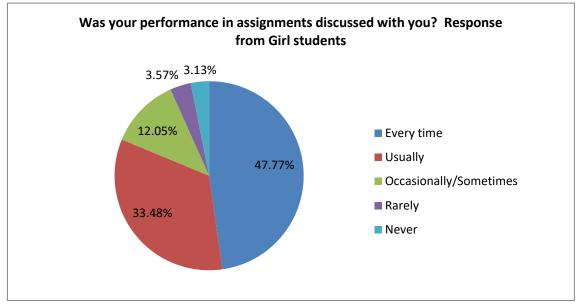


discussed with Student Rarely, 3.55% students conveyed that Was your performance in assignments discussed with Student Never.

(b) The opinion of Boy students in the campus for the question "Was your performance in assignments discussed with you?" is analyzed. The analysis of survey shows that 51.76% of students conveyed that Was your performance in assignments discussed with Student Every time, 35.29% of students conveyed that Was your performance in assignments discussed with Student Usually, 5.88% of students conveyed that Was your performance in assignments discussed with Student Student Occasionally/Somtimes, 2.94% of students conveyed that Was your performance in assignments discussed with Student Rarely, 4.12% students conveyed that Was your performance in assignments discussed with Student Never.



(c) The opinion of girl students in the campus for the question "Was your performance in assignments discussed with you?" is analyzed. The analysis of survey shows that 47.77% of students conveyed that Was your performance in assignments discussed with Student Every time, 33.48% of students conveyed that Was your performance in assignments discussed with Student Usually, 12.05% of students conveyed that Was your performance in assignmente in assignments discussed with Student Usually, 12.05% of students conveyed that Was your performance in assignments discussed with Student Student Occasionally/Somtimes, 3.57% of students conveyed that Was your performance in assignments discussed with Student Rarely, 3.13% students conveyed that Was your performance in assignments discussed with Student Never.

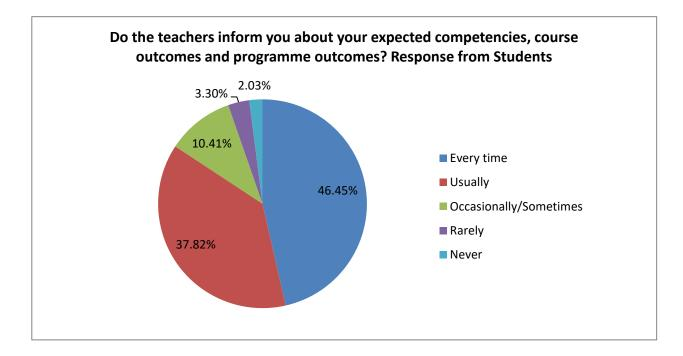


14. Do the teachers inform you about your expected competencies, course outcomes and programme outcomes?

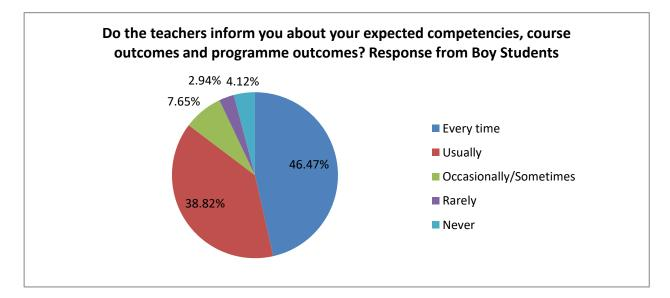
Do the teachers inform you about your expected competencies, course outcomes and programme outcomes?							
Opinions Boy % Girl % Total %							
Every time	79	46.47%	104	46.43%	183	46.45%	
Usually	66	38.82%	83	37.05%	149	37.82%	
Occasionally/Sometimes	13	7.65%	28	12.50%	41	10.41%	
Rarely	5	2.94%	8	3.57%	13	3.30%	
Never	7	4.12%	1	0.45%	8	2.03%	
Total	170	100%	224	100%	394	100%	

(a) The opinion of students in the campus for the question "Do the teachers inform you about your expected competencies, course outcomes and programme outcomes?" is analyzed. The analysis of survey shows that 46.45% of students conveyed that teachers inform students about expected competencies, course outcomes and programme outcomes every time, 37.82% of students conveyed that teachers inform students about expected competencies, course outcomes and programme outcomes every time, 37.82% of students conveyed that teachers inform students about expected competencies, course outcomes and programme outcomes every time, 37.82% of students conveyed that teachers inform students about expected competencies, course outcomes and programme outcomes usually, 10.41% of students conveyed that teachers inform students about

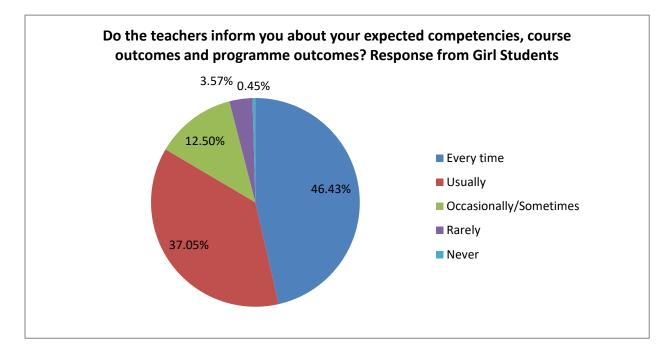
expected competencies, course outcomes and programme outcomes sometimes, 3.30% of students conveyed that teachers inform students about expected competencies, course outcomes and programme outcomes rarely. 2.03% students conveyed that teachers never inform students about expected competencies, course outcomes and programme outcomes.



(b) The opinion of Boy students in the campus for the question **"Do the teachers inform you about your expected competencies, course outcomes and programme outcomes?"** is analyzed. The analysis of survey shows that 46.47% of students conveyed that teachers inform students about expected competencies, course outcomes and programme outcomes every time, 38.82% of students conveyed that teachers inform students about expected competencies, course outcomes and programme outcomes inform students about expected competencies, course outcomes and programme outcomes sometimes, 2.94% of students conveyed that teachers inform students about expected competencies, course outcomes and programme outcomes sometimes, 2.94% of students conveyed that teachers inform students about expected competencies, course outcomes and programme outcomes rarely. 4.12% students conveyed that teachers never inform students about expected competencies, course outcomes and programme outcomes rarely. 4.12% students conveyed that teachers never inform students about expected competencies, course outcomes and programme outcomes.



(c) The opinion of Girl students in the campus for the question "Do the teachers inform you about your expected competencies, course outcomes and programme outcomes?" is analyzed. The analysis of survey shows that 46.43% of students conveyed that teachers inform students about expected competencies, course outcomes and programme outcomes every time, 37.05% of students conveyed that teachers inform students about expected competencies, course outcomes and programme outcomes every time, 37.05% of students about expected competencies, course outcomes and programme outcomes usually, 12.50% of students conveyed that teachers inform students about expected competencies, course outcomes and programme outcomes sometimes, 3.57% of students conveyed that teachers inform students about expected competencies, course outcomes and programme outcomes rarely. 0.45% students conveyed that teachers never inform students about expected competencies, course outcomes and programme outcomes rarely. 0.45% students conveyed that teachers never inform students about expected competencies, course outcomes and programme outcomes.

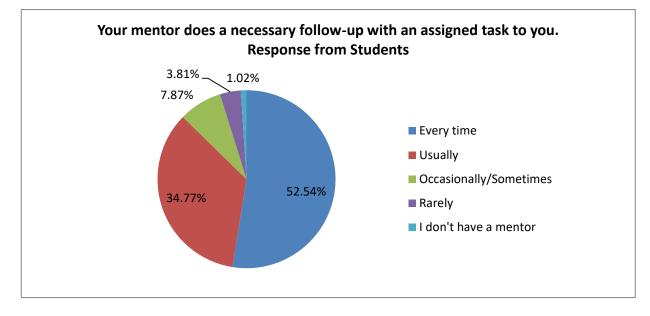


15. Your mentor does a necessary follow-up with an assigned task to you.

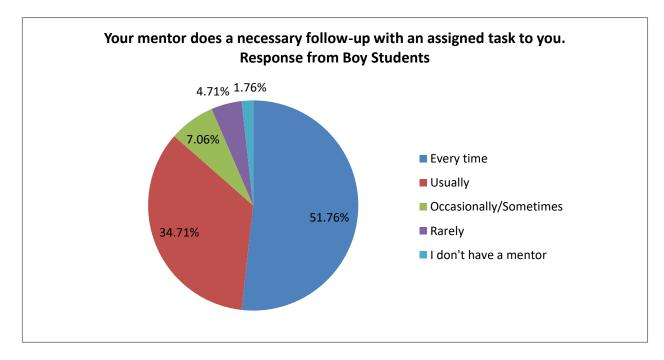
Your mentor does a necessary follow-up with an assigned task to you.							
Opinions	Воу	%	Girl	%	Total	%	
Every time	88	51.76%	119	53.13%	207	52.54%	
Usually	59	34.71%	78	34.82%	137	34.77%	
Occasionally/Sometimes	12	7.06%	19	8.48%	31	7.87%	
Rarely	8	4.71%	7	3.13%	15	3.81%	
I don't have a mentor	3	1.76%	1	0.45%	4	1.02%	
Total	170	100%	224	100%	394	100%	

(a) The opinion of students in the campus for the question **"Your mentor does a necessary follow-up with an assigned task to you"** is analyzed. The analysis of survey shows that 52.54% of students

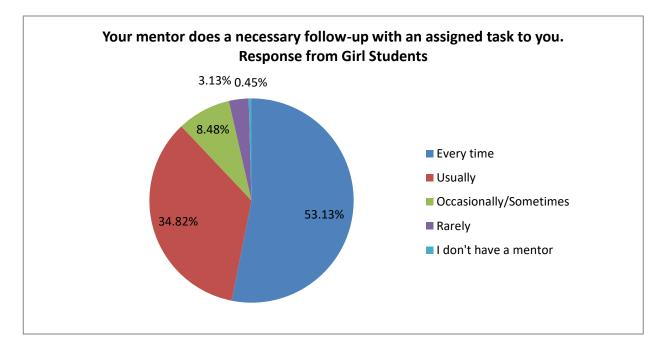
conveyed that mentor does a necessary follow-up with an assigned task every time, 34.77% of students conveyed that mentor does a necessary follow-up with an assigned task usually, 7.87% of students conveyed that mentor does a necessary follow-up with an assigned task sometimes, 3.81% of students conveyed that mentor does a necessary follow-up with an assigned task rarely. 1.02% students conveyed that the never mentor does a necessary follow-up with an assigned task rarely.



(b) The opinion of Boy students in the campus for the question "Your mentor does a necessary follow-up with an assigned task to you" is analyzed. The analysis of survey shows that 51.76% of students conveyed that mentor does a necessary follow-up with an assigned task every time, 34.71% of students conveyed that mentor does a necessary follow-up with an assigned task usually, 7.06% of students conveyed that mentor does a necessary follow-up with an assigned task sometimes, 4.71% of students conveyed that mentor does a necessary follow-up with an assigned task sometimes, 4.71% of students conveyed that mentor does a necessary follow-up with an assigned task rarely. 1.76% students conveyed that the never mentor does a necessary follow-up with an assigned task.



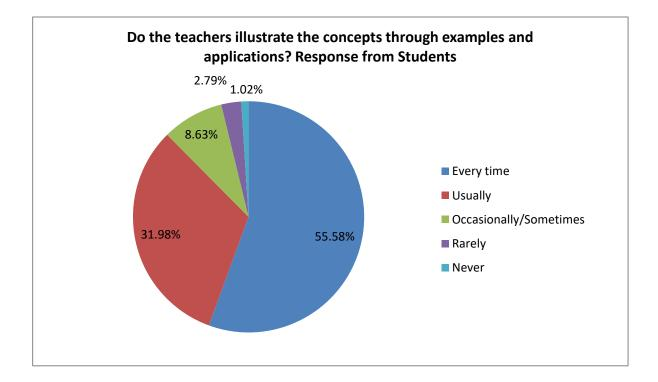
(c) The opinion of girl students in the campus for the question "Your mentor does a necessary follow-up with an assigned task to you" is analyzed. The analysis of survey shows that 53.13% of students conveyed that mentor does a necessary follow-up with an assigned task every time, 34.82% of students conveyed that mentor does a necessary follow-up with an assigned task usually, 8.48% of students conveyed that mentor does a necessary follow-up with an assigned task sometimes, 3.13% of students conveyed that mentor does a necessary follow-up with an assigned task sometimes, 3.13% of students conveyed that mentor does a necessary follow-up with an assigned task rarely. 0.45% students conveyed that the never mentor does a necessary follow-up with an assigned task.



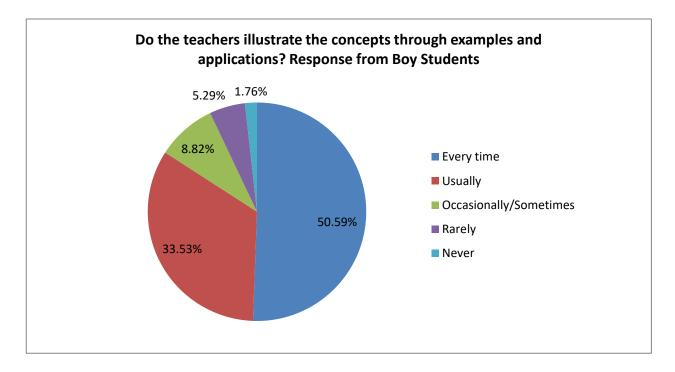
16. Do the teachers illustrate the concepts through examples and applications?

Do the teachers illustrate the concepts through examples and applications?							
Opinions	Воу	%	Girl	%	Total	%	
Every time	86	50.59%	133	59.38%	219	55.58%	
Usually	57	33.53%	69	30.80%	126	31.98%	
Occasionally/Sometimes	15	8.82%	19	8.48%	34	8.63%	
Rarely	9	5.29%	2	0.89%	11	2.79%	
Never	3	1.76%	1	0.45%	4	1.02%	
Total	170	100%	224	100%	394	100%	

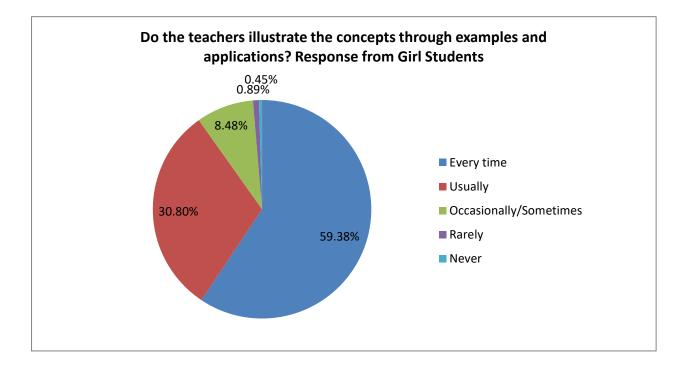
(a) The opinion of students in the campus for the question "Do the teachers illustrate the concepts through examples and applications?" is analyzed. The analysis of survey shows that 55.58% of students conveyed that The teachers illustrate the concepts through examples and applications every time, 31.98% of students conveyed that The teachers illustrate the concepts through examples and applications usually, 8.63% of students conveyed that The teachers illustrate the concepts through examples and applications sometimes, 2.79% of students conveyed that The teachers illustrate the concepts through examples and applications sometimes, 1.02% students conveyed that the teachers never illustrate the concepts through examples and applications.



(b) The opinion of boy students in the campus for the question "Do the teachers illustrate the concepts through examples and applications?" is analyzed. The analysis of survey shows that 50.59% of students conveyed that The teachers illustrate the concepts through examples and applications every time, 33.53% of students conveyed that The teachers illustrate the concepts through examples and applications usually, 8.82% of students conveyed that The teachers illustrate the concepts through examples and applications sometimes, 5.29% of students conveyed that The teachers illustrate the concepts through examples and applications rarely. 1.76% students conveyed that the teachers never illustrate the concepts through examples and applications.



(c) The opinion of students in the campus for the question "Do the teachers illustrate the concepts through examples and applications?" is analyzed. The analysis of survey shows that 59.38% of students conveyed that The teachers illustrate the concepts through examples and applications every time, 30.80% of students conveyed that The teachers illustrate the concepts through examples and applications usually, 8.48% of students conveyed that The teachers illustrate the concepts through examples and applications sometimes, 0.89% of students conveyed that The teachers illustrate the concepts through examples and applications and applications sometimes, 0.89% of students conveyed that The teachers illustrate the concepts through examples and applications rarely. 0.45% students conveyed that the teachers never illustrate the concepts through examples and applications.

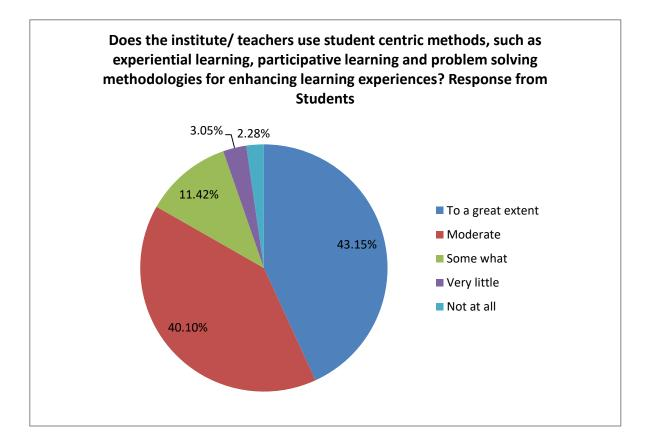


17. Does the institute/ teachers use student centric methods, such as experiential learning, participative learning and problem solving methodologies for enhancing learning experiences?

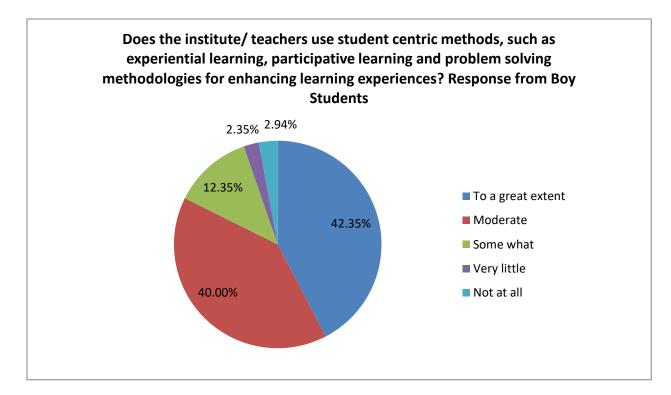
Does the institute/ teachers use student centric methods, such as experiential learning, participative learning and problem solving methodologies for enhancing learning experiences?								
Opinions	Opinions Boy % Girl % Total %							
To a great extent	72	42.35%	98	43.75%	170	43.15%		
Moderate	68	40.00%	90	40.18%	158	40.10%		
Some what	21	12.35%	24	10.71%	45	11.42%		
Very little	4	2.35%	8	3.57%	12	3.05%		
Not at all	5	2.94%	4	1.79%	9	2.28%		
Total	170	100%	224	100%	394	100%		

(a) The opinion of students in the campus for the question **"Does the institute/ teachers use student** centric methods, such as experiential learning, participative learning and problem solving

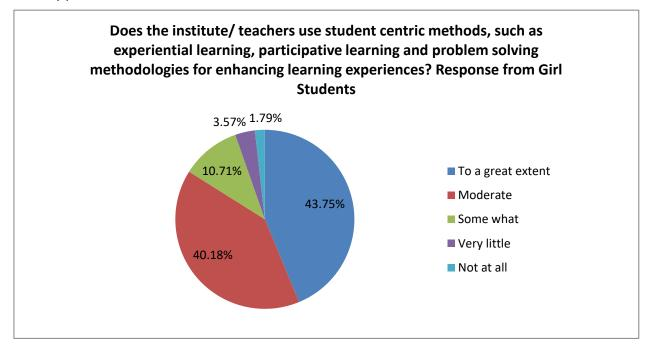
methodologies for enhancing learning experiences?" is analyzed. The analysis of survey shows that 43.15% of students conveyed that The institute/ teachers use student centric methods is good, 40.10% of students conveyed that The institute/ teachers use student centric methods is moderate, 11.42% of students conveyed that The institute/ teachers use student centric methods is just satisfactory, 3.05% of students conveyed that The institute/ teachers use student centric methods is not satisfactory. 2.28% students conveyed that The institute/ teachers use student centric methods is not satisfactory.



(b) The opinion of boy students in the campus for the question "Does the institute/ teachers use student centric methods, such as experiential learning, participative learning and problem solving methodologies for enhancing learning experiences?" is analyzed. The analysis of survey shows that 42.35% of students conveyed that The institute/ teachers use student centric methods is good, 40.00% of students conveyed that The institute/ teachers use student centric methods is moderate, 12.35% of students conveyed that The institute/ teachers use student centric methods is just satisfactory, 2.35% of students conveyed that The institute/ teachers use student centric methods is not satisfactory. 2.94% students conveyed that The institute/ teachers use student centric methods is is very poor.



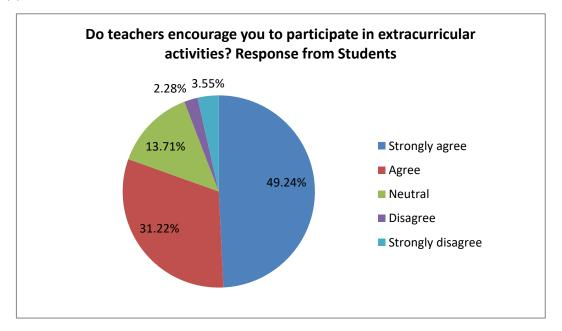
(c) The opinion of Girl students in the campus for the question "Does the institute/ teachers use student centric methods, such as experiential learning, participative learning and problem solving methodologies for enhancing learning experiences?" is analyzed. The analysis of survey shows that 43.75% of students conveyed that The institute/ teachers use student centric methods is good, 40.18% of students conveyed that The institute/ teachers use student centric methods is moderate, 10.71% of students conveyed that The institute/ teachers use student centric methods is just satisfactory, 3.57% of students conveyed that The institute/ teachers use student centric methods is not satisfactory. 1.79% students conveyed that The institute/ teachers use student centric methods is is very poor.



Do teachers encourage you to participate in extracurricular activities?								
Opinions	Воу	%	Girl	%	Total	%		
Strongly agree	89	52.35%	105	46.88%	194	49.24%		
Agree	53	31.18%	70	31.25%	123	31.22%		
Neutral	15	8.82%	39	17.41%	54	13.71%		
Disagree	6	3.53%	3	1.34%	9	2.28%		
Strongly disagree	7	4.12%	7	3.13%	14	3.55%		
Total	170	100%	224	100%	394	100%		

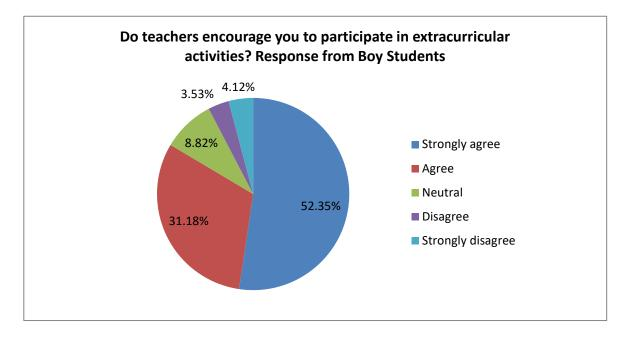
18. Do teachers encourage you to participate in extracurricular activities?

(a) The opinion of students in the campus for the question "Do teachers encourage you to participate in extracurricular activities?" is analyzed. The analysis of survey shows that 49.24% of students conveyed that the Teachers encourage them to participate in extracurricular activities is good, 31.22% of students conveyed that the Teachers encourage them to participate in extracurricular activities is sometimes effective, 13.71% of students conveyed that the Teachers encourage them to participate in extracurricular activities is just satisfactory, 2.28% of students conveyed that the Teachers encourage them to participate in extracurricular activities is not satisfactory. 3.55% students conveyed that the Teachers encourage them to participate in extracurricular activities is very poor.

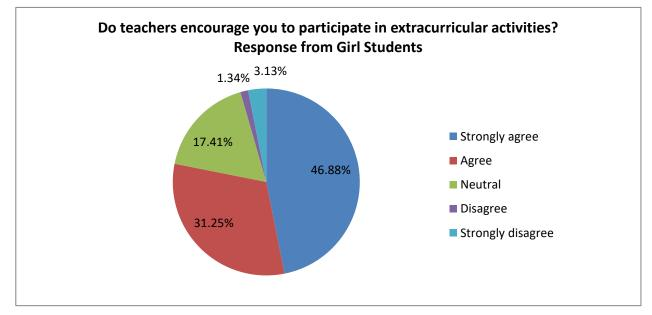


(b) The opinion of boy students in the campus for the question "Do teachers encourage you to participate in extracurricular activities?" is analyzed. The analysis of survey shows that 52.35% of students conveyed that the Teachers encourage them to participate in extracurricular activities is good, 31.18% of students conveyed that the Teachers encourage them to participate in more than the participate in extracurricular activities is good, 31.18% of students conveyed that the Teachers encourage them to participate in extracurricular activities is good.

extracurricular activities is sometimes effective, 8.82% of students conveyed that the Teachers encourage them to participate in extracurricular activities is just satisfactory, 3.53% of students conveyed that the Teachers encourage them to participate in extracurricular activities is not satisfactory. 4.12% students conveyed that the Teachers encourage them to participate in extracurricular activities is very poor.



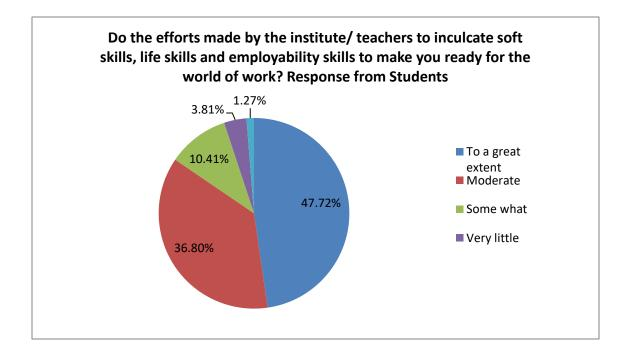
(c) The opinion of girl students in the campus for the question "Do teachers encourage you to participate in extracurricular activities?" is analyzed. The analysis of survey shows that 46.88% of students conveyed that the Teachers encourage them to participate in extracurricular activities is good, 31.25% of students conveyed that the Teachers encourage them to participate in extracurricular activities is sometimes effective, 17.41% of students conveyed that the Teachers encourage them to participate in extracurricular activities is just satisfactory, 1.34% of students conveyed that the Teachers encourage them to participate in extracurricular activities is not satisfactory. 3.13% students conveyed that the Teachers encourage them to participate in extracurricular activities is very poor.



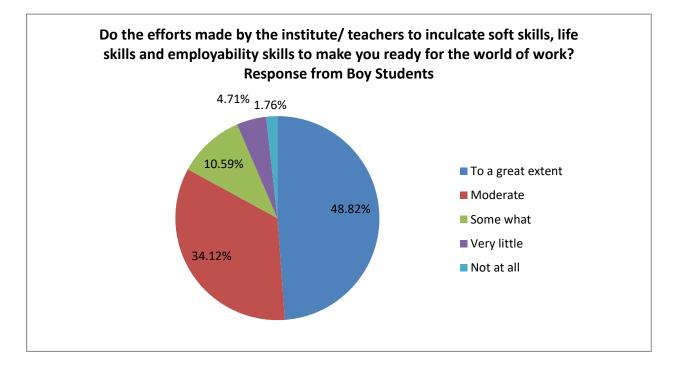
19. Do the efforts made by the institute/ teachers to inculcate soft skills, life skills and employability skills to make you ready for the world of work?

Do the efforts made by the institute/ teachers to inculcate soft skills, life skills and employability skills to make you ready for the world of work?								
Opinions	nions Boy % Girl % Total %							
To a great extent	83	48.82%	105	46.88%	188	47.72%		
Moderate	58	34.12%	87	38.84%	145	36.80%		
Some what	18	10.59%	23	10.27%	41	10.41%		
Very little	8	4.71%	7	3.13%	15	3.81%		
Not at all	3	1.76%	2	0.89%	5	1.27%		
Total	170	100%	224	100%	394	100%		

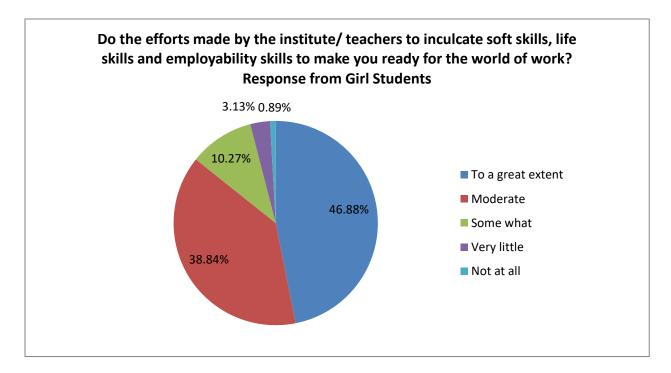
(a) The opinion of boy students in the campus for the question "Do the efforts made by the institute/ teachers to inculcate soft skills, life skills and employability skills to make you ready for the world of work?" is analyzed. The analysis of survey shows that 44.72% of students conveyed that the Efforts are made by the institute/ teachers to inculcate soft skills, life skills and employability skills is good, 36.80% of students conveyed that the efforts are made by the institute/ teachers to inculcate soft skills, life skills and employability skills is sometimes effective, 10.41% of students conveyed that the efforts are made by the institute/ teachers to inculcate soft skills, life skills and employability skills is just satisfactory, 3.81% of students conveyed that the efforts are made by the institute/ teachers to inculcate soft skills, life skills and employability skills and employability skills is not satisfactory. 1.27% students conveyed that the efforts are made by the institute/ teachers to inculcate soft skills, life skills and employability skills is not satisfactory. 1.27% students conveyed that the efforts are made by the institute/ teachers to inculcate soft skills, life skills and employability skills is not satisfactory. 1.27% students conveyed that the efforts are made by the institute/ teachers to inculcate soft skills, life skills and employability skills is not satisfactory.



(b) The opinion of boy students in the campus for the question "Does the efforts are made by the institute/ teachers to inculcate soft skills, life skills and employability skills to make you ready for the world of work?" is analyzed. The analysis of survey shows that 48.82% of students conveyed that the Efforts are made by the institute/ teachers to inculcate soft skills, life skills and employability skills is good, 34.12% of students conveyed that the efforts are made by the institute/ teachers to inculcate soft skills, life skills and employability skills is good, 34.12% of students conveyed that the efforts are made by the institute/ teachers to inculcate soft skills, life skills and employability skills is sometimes effective, 10.59% of students conveyed that the efforts are made by the institute/ teachers to inculcate soft skills, life skills and employability skills is just satisfactory, 4.71% of students conveyed that the efforts are made by the institute/ teachers to inculcate soft skills, life skills and employability skills and employability skills is not satisfactory. 1.76% students conveyed that the efforts are made by the institute/ teachers to inculcate soft skills, life skills and employability skills is very poor.



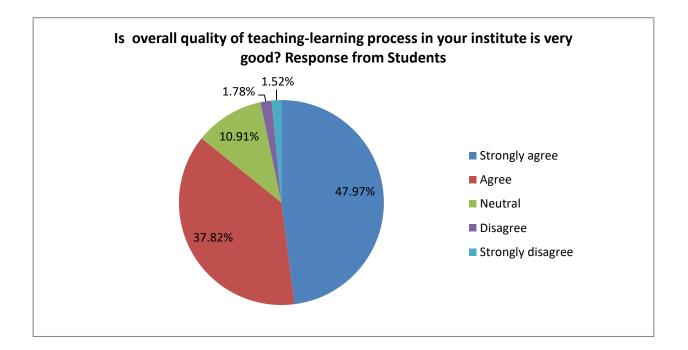
(c) The opinion of girl students in the campus for the question "Does the efforts are made by the institute/ teachers to inculcate soft skills, life skills and employability skills to make you ready for the world of work?" is analyzed. The analysis of survey shows that 46.88% of students conveyed that the Efforts are made by the institute/ teachers to inculcate soft skills, life skills and employability skills is good, 38.84% of students conveyed that the efforts are made by the institute/ teachers to inculcate soft skills, life skills and employability skills is good, 38.84% of students conveyed that the efforts are made by the institute/ teachers to inculcate soft skills, life skills and employability skills is sometimes effective, 10.27% of students conveyed that the efforts are made by the institute/ teachers to inculcate soft skills, life skills and employability skills is just satisfactory, 3.13% of students conveyed that the efforts are made by the institute/ teachers to inculcate soft skills, life skills and employability skills and employability skills is not satisfactory. 0.89% students conveyed that the efforts are made by the institute/ teachers to inculcate soft skills, life skills and employability skills is very poor.



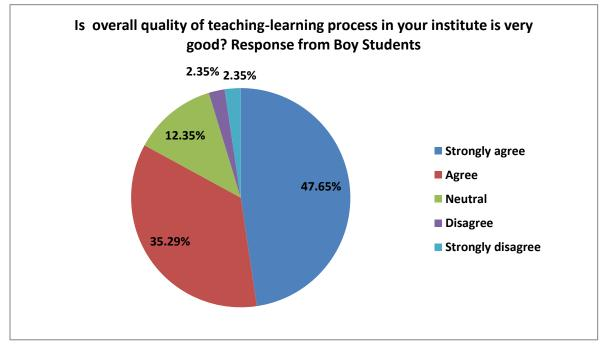
20. Is overall quality of teaching-learning process in your institute is very good?

Is overall quality of teaching-learning process in your institute is very good?								
Opinions	Воу	%	Girl	%	Total	%		
Strongly agree	81	47.65%	108	48.21%	189	47.97%		
Agree	60	35.29%	89	39.73%	149	37.82%		
Neutral	21	12.35%	22	9.82%	43	10.91%		
Disagree	4	2.35%	3	1.34%	7	1.78%		
Strongly disagree	4	2.35%	2	0.89%	6	1.52%		
Total	170	100%	224	100%	394	100%		

(a) The opinion of the students in the campus for the question "Is overall quality of teaching-learning process in your institute is very good?" is analyzed. The analysis of survey shows that 47.97% of students conveyed that the overall quality of teaching learning process is good, 37.82% of students conveyed that the overall quality of teaching learning process is sometimes effective, 10.91% of students conveyed that the overall quality of teaching learning process is just satisfactory, 1.78% of students conveyed that the overall quality of teaching learning process is not satisfactory. 1.52% students conveyed that the overall quality of teaching learning process is very poor.



(b) The opinion of the Boy students in the campus for the question "Is overall quality of teaching-learning process in your institute is very good?" is analyzed. The analysis of survey shows that 47.65% of students conveyed that the overall quality of teaching learning process is good, 35.29% of students conveyed that the overall quality of teaching learning process is sometimes effective, 12.35% of students conveyed that the overall quality of teaching learning process is just satisfactory, 2.35% of students conveyed that the overall quality of teaching learning process is not satisfactory. 2.35% students conveyed that the overall quality of teaching learning process is very poor.



(c) The opinion of the girl students in the campus for the question "Is overall quality of teaching-learning process in your institute is very good?" is analyzed. The analysis of survey shows that 48.21% of students conveyed that the overall quality of teaching learning process is good, 39.73% of students conveyed that the overall quality of teaching learning process is sometimes effective, 9.82% of students conveyed that the overall quality of teaching learning process is just satisfactory, 1.34% of students conveyed that the overall quality of teaching learning process is not satisfactory. 0.89% students conveyed that the overall quality of teaching learning process is very poor.

